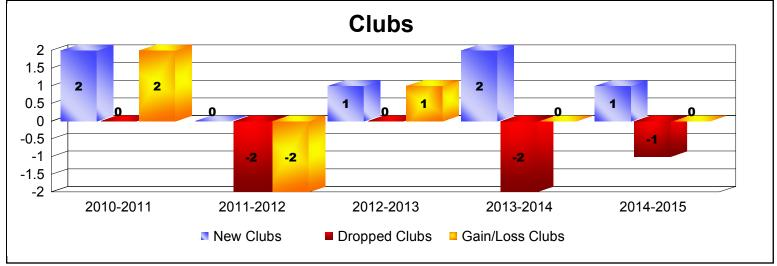
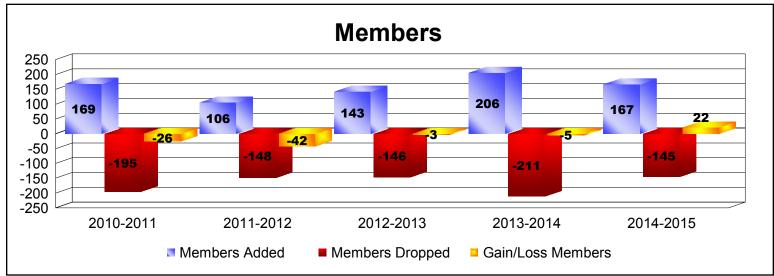
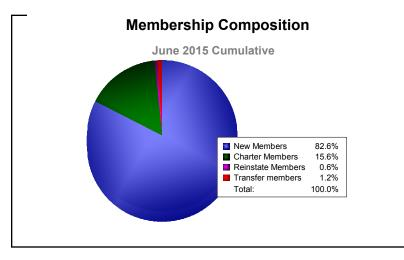
District 107 E

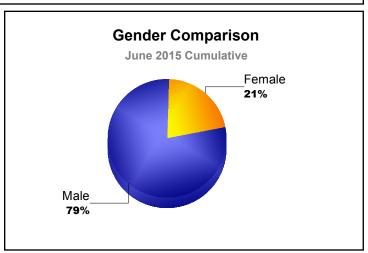
As of June 2015 Cumulative

Year	New Clubs	Dropped Clubs	Gain/ Loss Clubs	New Members	Charter Members	Reinstate Members	Transfer Members	Total Member Added	Total Members Dropped	Gain/ Loss Members
2010-2011	2	0	2	116	44	2	7	169	-195	-26
2011-2012	0	-2	-2	94	6	1	5	106	-148	-42
2012-2013	1	0	1	111	26	1	5	143	-146	-3
2013-2014	2	-2	0	132	50	3	21	206	-211	-5
2014-2015	1	-1	0	138	26	1	2	167	-145	22
Average	1	-1	0	118	30	2	8	158	-169	-11









MBR0065 Page 1 of 1 7/23/2015 9:08:44AM